

1001 NW 111 Avenue • Miami, Florida 33172 Phone: 305.470.5757 • Fax: 305.470.5832



### 95 Express Monthly Operations Report - November 2016 (Rev. 1)

On October 16, 2016, 95 Express commenced tolling operations for Segments 2 and 3; starting at the Golden Glades Interchange (SR 826) in Miami-Dade County to Broward Boulevard in Broward County. This monthly report has been updated to include the key performance indicators of all three operating segments.

November 2016 Statistics		Segment 1 (7 miles)				Segment 2 (1 mile)				Segment 3 (4 miles)		
November 2016 Statistics		<b>1S</b>		1N		2S	2N		35		3N	
Trips (vehicles)												
- ITD Trips**	72	,705,673	78	3,470,324	:	1,305,114	1,	,130,025	1,	,073,464	1	,011,101
- FY 2016-2017 Total Trips	4	,678,493	4	,311,091		1,305,114	1	,130,025	1	,073,464	1	,011,101
- FY 2016-2017 Average Monthly Trips		935,699		862,218		652,557		565,013		536,732		505,551
- Total Trips for Month	1	946,191	1	865,768	1	660,787	1	554,495	1	543,711	1	505,274
- FY 2016-2017 Average Exempt Monthly Trips		35,854		33,677		19,684		17,125		13,864		11,880
- Total Exempt Trips for Month	1	37,037	1	34,932	1	21,080	1	18,433	1	14,905	1	12,834
Revenue												
- ITD Revenue**	\$ 69	,454,680	\$ 85	5,153,337	\$	541,673	\$	361,270	\$	349,971	\$	328,217
- FY 2016-2017 Revenue	\$ 5	5,130,631	\$ 7	,750,882	\$	541,673	\$	361,270	\$	349,971	\$	328,217
- Total Revenue for Month	\$ 1	,257,940		,790,306	\$	359,960	\$	236,831	\$	232,658	\$	216,455
Toll <u>s</u>												
- Range Charged for Month	\$0.00 - \$10.50		\$0.00 - \$10.50		\$0.00 - \$3.00		\$0.00 - \$3.00		\$0.00 - \$0.50		\$0.00 - \$0.50	
- Average Weekday	\$1.72		\$2.87		\$0.65		\$0.48		\$0.48		\$0.48	
- Average Peak Period*	\$2.70		\$7.41		\$1.15		\$0.46		\$0.46		\$0.46	
- Average Weekend	\$0.72		\$0.56		\$0.49		\$0.49		\$0.49		\$0.48	
- Average Off Peak	\$1.44		\$1.67		\$0.53		\$0.49		\$0.48		\$0.48	
- 85th Percentile	\$3.25		\$8.25		\$0.50		\$0.50		\$0.50		\$0.50	
Volume (vehicles)												
- FY 2016-2017 Average Weekday		33,660		30,666		23,664		20,342		19,998		18,570
- Average Weekday for Month	1	34,303	1	31,107	1	24,087	1	20,116	1	20,376	1	18,670
- FY 2016-2017 Average Peak Period*		8,927		7,065		5,080		4,698		4,128		4,286
- Average Peak Period* for Month		9,025	1	7,268	4	5,031	+	4,565	•	4,057	•	4,253
Speed (mph) (EL Target ≥ 45 mph)	EL	LL	EL	LL	EL	LL	EL	LL	EL	LL	EL	LL
- FY 2016-2017 Average Weekday	65	56	65	57	65	63	66	59	69	63	65	60
- Average Weekday for Month	65	56	64	57	64	62	66	59	68	61	64	58
- FY 2016-2017 Average Peak Period*	56	40	46	28	47	56	64	57	70	61	63	46
- Average Peak Period* for Month	57	39	43	26	43	55	63	55	69	59	62	40
ITD Average Operated Above 45 MPH		99.6%		98.1%		94.8%		99.7%		100.0%		99.7%
FY 2016-2017 Avg. Operated Above 45 MPH		98.8%		95.2%		94.8%		99.7%		100.0%		99.7%
Operated Above 45 MPH for Month	1	98.9%	1	92.8%	•	94.1%	1	99.8%		100.0%		99.7%
Remained Open to Motorists during Month		93.6%	•	90.7%		99.0%		99.3%		97.4%		99.0%
		5.6%		7.5%		0.6%		0.6%		0.4%		0.0%
Closed due to Planned Construction		<b>5.0</b> %		7.5%		U.0%		0.070		U. <del>-</del> 70		0.070

Increase/Decrease vs. Fiscal Year (FY) Average

**Bold = Current Month's Values** 

EL (Express Lanes); LL (Local Lanes); ITD (Inception to Date); FY (Fiscal Year); \*Peak Period = 6-9 AM (Southbound) and 4-7 PM (Northbound) \*\*1N Commenced Tolling on 12/5/2008; 1S on 1/15/2010; 2N, 2S, 3N and 3S on 10/16/2016

All data shown is based on best available information at time of report.

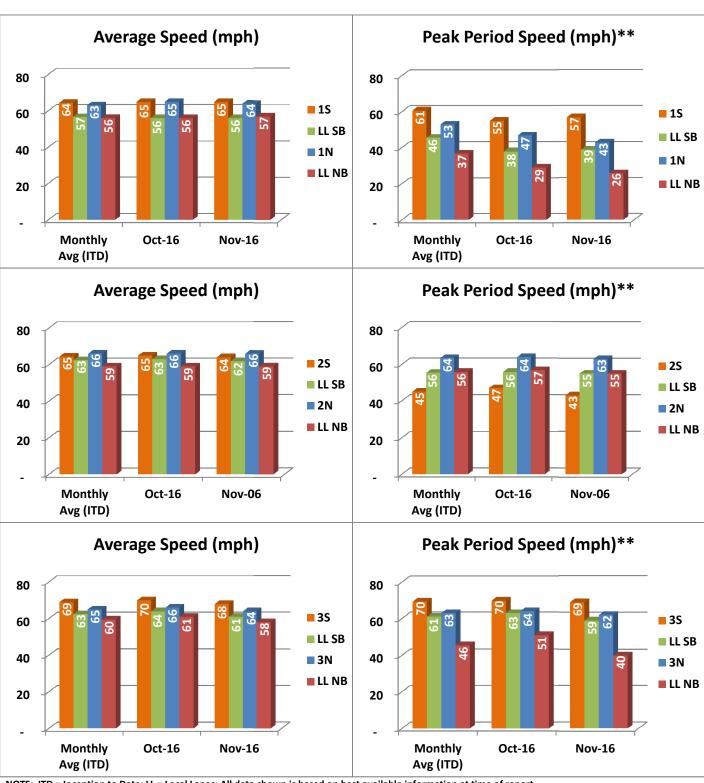
SURGUIDE

1001 NW 111 Avenue • Miami, Florida 33172 Phone: 305.470.5757 • Fax: 305.470.5832



### **Operations/Traffic Statistics** - Speed Data

\*\* Peak Period is defined as 6-9 AM (southbound) and 4-7 PM (northbound).



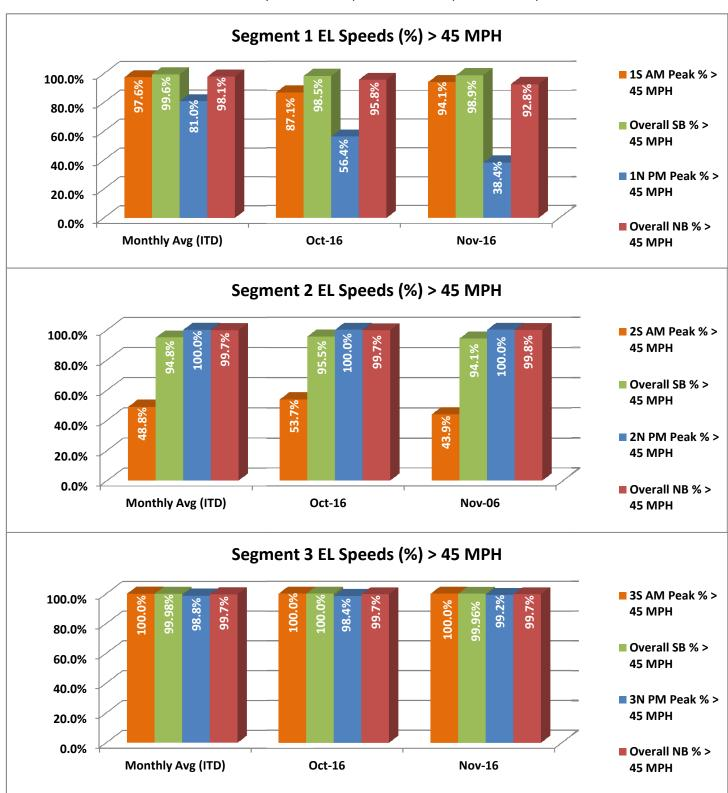
NOTE: ITD = Inception to Date; LL = Local Lanes; All data shown is based on best available information at time of report.

1001 NW 111 Avenue • Miami, Florida 33172 Phone: 305.470.5757 • Fax: 305.470.5832



## **Operations/Traffic Statistics** - Speed Data

\*\* Peak Period is defined as 6-9 AM (southbound) and 4-7 PM (northbound).



NOTE: ITD = Inception to Date; EL = Express Lanes; SB = Southbound; NB = Northbound; All data shown is based on best available information at time of report.

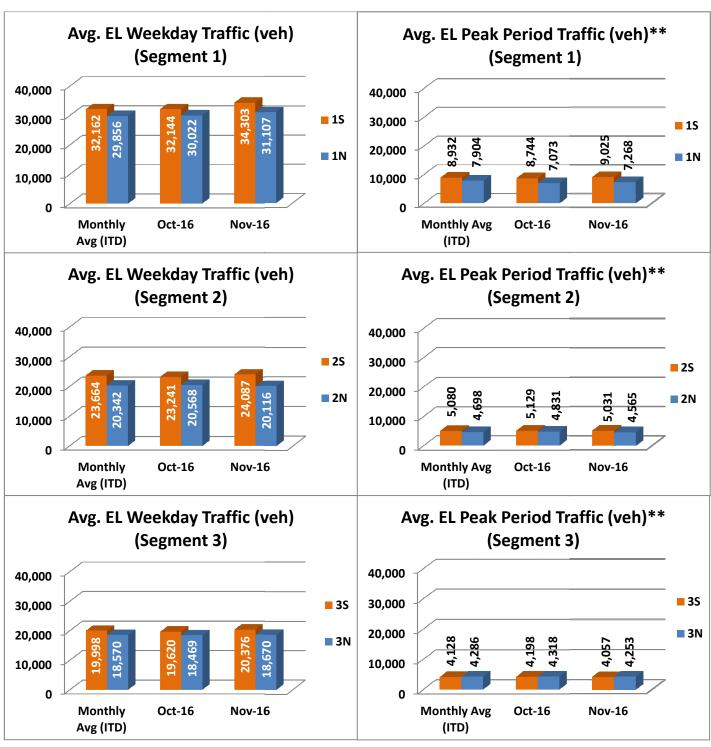


1001 NW 111 Avenue • Miami, Florida 33172 Phone: 305.470.5757 • Fax: 305.470.5832



### **Operations/Traffic Statistics** - Volume Data

\*\* Peak Period is defined as 6-9 AM (southbound) and 4-7 PM (northbound).



NOTE: ITD = Inception to Date

4 of 9



File Code: 502.4.3.5 Doc ID#: 00143

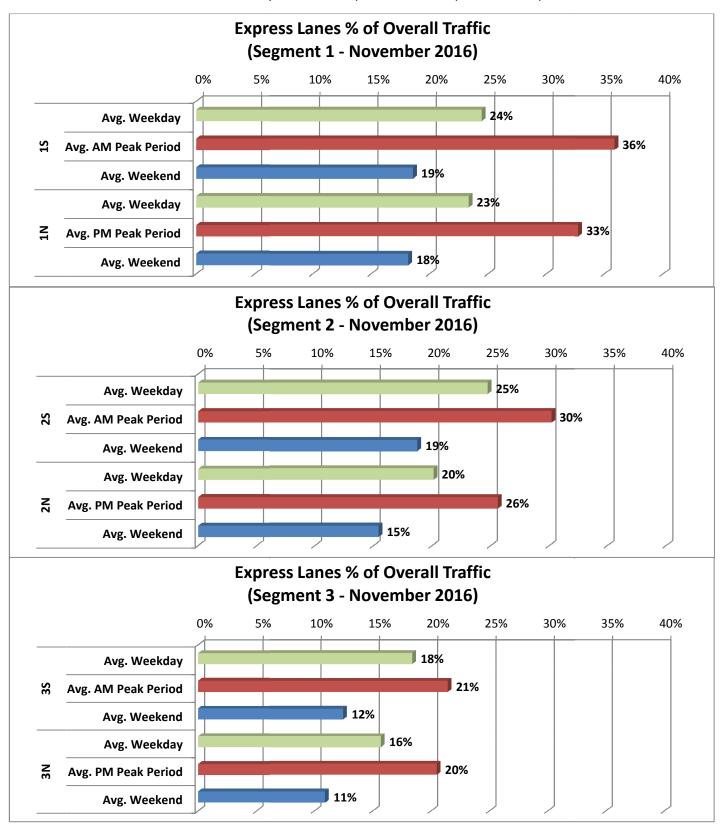
#### FLORIDA DEPARTMENT OF TRANSPORTATION - DISTRICT VI TRANSPORTATION SYSTEMS MANAGEMENT & OPERATIONS (TSM&O)

1001 NW 111 Avenue • Miami, Florida 33172 Phone: 305.470.5757 • Fax: 305.470.5832



### **Operations/Traffic Statistics** - Volume Data

\*\* Peak Period is defined as 6-9 AM (southbound) and 4-7 PM (northbound).



5 of 9

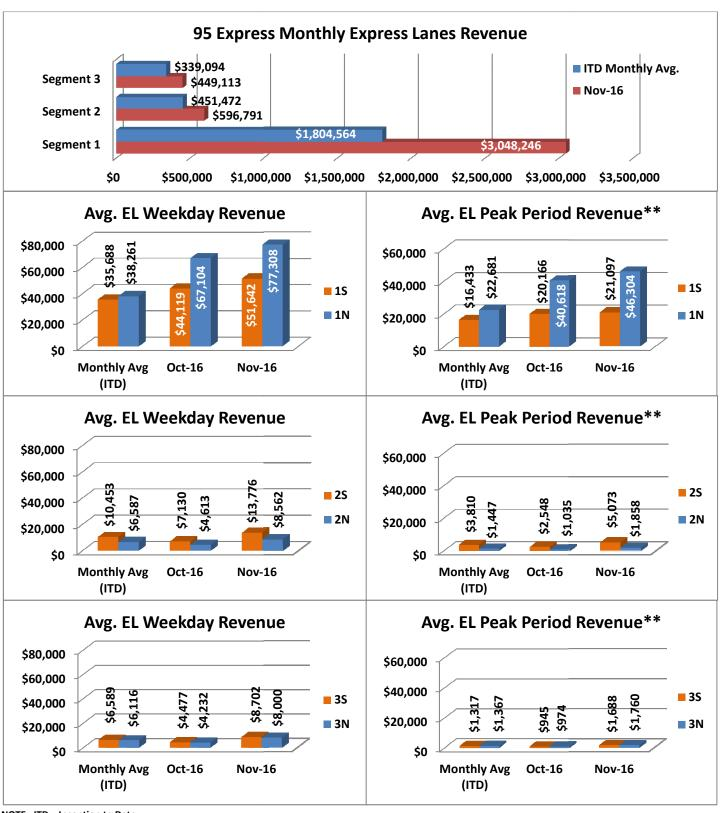
# FLORIDA DEPARTMENT OF TRANSPORTATION - DISTRICT VI

1001 NW 111 Avenue • Miami, Florida 33172 Phone: 305.470.5757 • Fax: 305.470.5832



## **Revenue Statistics**

\*\* Peak Period is defined as 6-9 AM (southbound) and 4-7 PM (northbound).



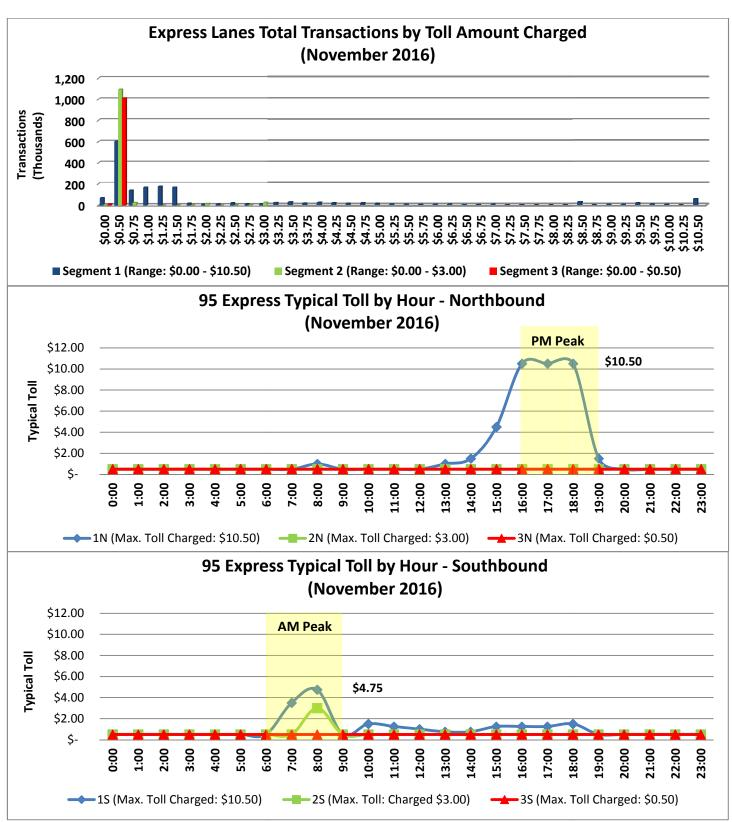
NOTE: ITD = Inception to Date

# FLORIDA DEPARTMENT OF TRANSPORTATION - DISTRICT VI

1001 NW 111 Avenue • Miami, Florida 33172 Phone: 305.470.5757 • Fax: 305.470.5832



## **Tolls Statistics**



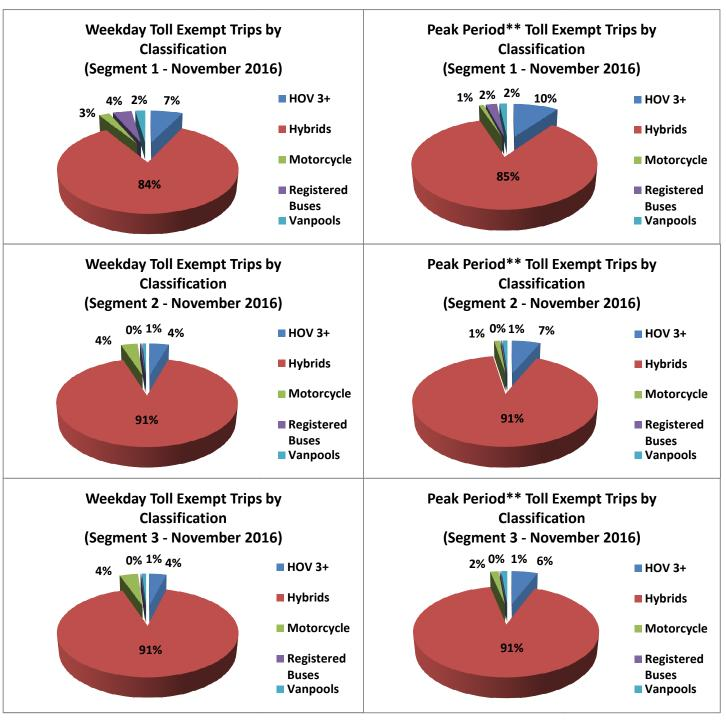
NOTE: Typical Toll represents the toll charged most frequently for each hour shown.

1001 NW 111 Avenue • Miami, Florida 33172 Phone: 305.470.5757 • Fax: 305.470.5832



### Registrations—Toll Exempt Trips

The total exempt vehicle registrations decreased to 9,081 through November 2016. Hybrids comprise 44% of the total registrations, while High Occupancy Vehicles (HOV) like 3+ carpools, vanpools and transit comprised the other 56%. The Weekday Toll Exempt Trips and Peak Period Toll Exempt Trips for this month are shown by classification below for each segment. On average, 52% of all Hybrid trips occurred during the Peak Periods for November 2016.



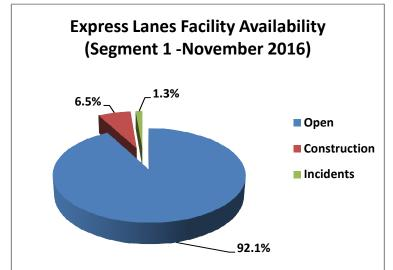
NOTE: \*\*Peak Period is defined as 6-9 AM (southbound) and 4-7 PM (northbound).



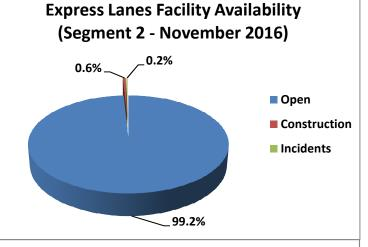
1001 NW 111 Avenue • Miami, Florida 33172 Phone: 305.470.5757 • Fax: 305.470.5832



# **Facility Availability**



21
4.5
74
16



2
4.3
7
30

(Segment 3 - November 2	2016)
0.2%	_
	Open
	■ Construction
98.2%	■ Incidents

**Express Lanes Facility Availability** 

Segment 3 (4 miles)	
Amount Closed due to Construction	
Average Time Closed (hours):	
Amount Closed due to Incident	
Average Time Closed (minutes):	62

Note: Data shown is for combined directions.